External debt and growth: role of stable macroeconomic policies

External debt and growth

185

Received 12 May 2019

Revised 26 May 2019 Accepted 27 May 2019

Sima Rani Dev and Mohammad Tareque Bangladesh Institute of Governance and Management, Dhaka, Bangladesh

Abstract

Purpose - This study aims to examine the impact of external debt on economic growth in Bangladesh within a broader macroeconomic scenario.

Design/methodology/approach - In the process of doing so, it assesses the empirical cointegration, long-run and short-run dynamics of the concerned variables for the period of 1980-2017 applying the autoregressive distributed lag (ARDL) bounds testing approach to cointegration. First, debt-gross domestic product linkage explores the impact of external debt impact on economic growth using a set of macro and country risk variables, and then this linkage is also analyzed along with a newly formed macroeconomic policy (MEP) variable using principal component analysis.

Findings - The study results reveal the negative impact of external debt on GDP growth, but the larger positive impact of MEP index indicates that this adverse effect of debt can be mitigated or even nullified by sound MEP and appropriate human resource policy.

Originality/value – The dynamic effects of different shocks (external debt and macro policy variable) on economic growth by vector autoregression impulse response function also confirm our ARDL findings.

Keywords External debt, Economic growth, Macroeconomic policy, ARDL

Paper type Research paper

1. Introduction

The prime objective of any economic policy of developing country such as Bangladesh is to attain sustainable economic growth with infrastructural development and poverty reduction. However, when the government fails to meet their growth needs, they oblige to welcome financial assistance from the external sector, mostly in the form of debt. Bangladesh had to rely on debt and is still relying on external debt to manage the savinginvestment gap and fiscal deficit since its independence.

External borrowing is not a negative issue for a country until it can generate higher returns than the cost of borrowing, but it becomes vicious if it is not used properly and prudently. External borrowing would be enhancing capacity and output growth hence, making the debt productive and justifiable (Poirson et al. (2002) and Pattillo et al. (2004)). On the contrary, this debt can create fiscal imbalances and excessive foreign borrowing that may make the country more vulnerable to different shocks and crises. It reduces the effectiveness of fiscal policies and limits the ability of the monetary authority to raise

© Sima Rani Dey and Mohammed Tareque. Published in Journal of Economics, Finance and Administrative Science. Published by Emerald Publishing Limited. This article is published under the Creative Commons Attribution (CC BY 4.0) license. Anyone may reproduce, distribute, translate and create derivative works of this article (for both commercial and non-commercial purposes), subject to full attribution to the original publication and authors. The full terms of this license may be seen at http://creativecommons.org/licences/by/4.0/legalcode

JEL classification – C32, H63, E23, E60

Journal of Economics, Finance and Administrative Science Vol. 25 No. 50, 2020 pp. 185-204 Emerald Publishing Limited DOI 10.1108/JEFAS-05-2019-0069

interest rates for monetary policy purposes, due to its effect on the budget deficit and debt (Beetsma and Bovenberg, 2003).

Although probable effects of large public debts on output growth are a major challenge for policymakers and public opinion in general, the empirical research addressing the debt-growth nexus in the context of Bangladesh is considerably scanty. Our study begins to highlight this issue through its investigation of the dynamic association between growth and external debt.

Given the fact, Bangladesh is still having a low debt-gross domestic product (GDP) ratio (Figure 1) and even the lowest per capita external debt in the South Asian region. So, it would be quite interesting to look into the debt-GDP nexus and how MEP affects this nexus in the context of Bangladesh throughout 1980–2017.

The objective of this study is to explore the impact of external debt on growth and how the MEP index can soothe to some extent or nullify the negative effect of external debt. Unlike any other studies on Bangladesh, this paper is significantly different as it analyses the external debt-growth relationship in a macroeconomic context taking the interactive term of external debt and policy in the model. Moreover, external debt is disaggregated to sketch their respective effects on growth independently. Vector autoregression (VAR) impulse response function (IRF) has been used to illustrate the dynamic effects of external debt shocks on growth and the shocks of the macro variable on economic growth.

This paper is organized into eight sections: starting with the introduction, Section 2 contains a review of the available empirical literature. Section 3 contains a brief discussion of the trends in external debt and growth in Bangladesh over the study period. Model specification and data are discussed in Section 4 while Section 5 contains the econometric methodology. Section 6 analyses the empirical results of the study and Section 7 presents the IRF. Conclusions with policy recommendations are described in Section 8.

2. Literature review

Overabundances of studies have examined the effect of public debt on economic growth, whereas most of them have focused on external debt issues of developing countries generally. The results of the empirical studies are mixed and inconclusive; differing not only upon the country or group of countries investigated but also upon the study period, the model specification and estimation techniques, the set of control variables including the debt indicator variable. While the general conclusion of external debt studies is that external debt has an insignificant or negative relationship with economic growth. Though the studies on external debt issues across countries are innumerable, the studies that dwell on this topic

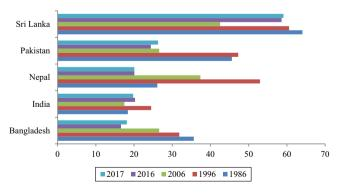


Figure 1. External debt as percentage of GNI

Source: World Bank (2018)

relating to Bangladesh are scanty. For the reason of parsimony, we attempt to compile a brief summary of the recent contributions to the external debt perspective in Table 1.

The existence of a negative relationship between external debt and growth is revealed by a good number of the studies. Even focusing on Bangladesh, we can state that majority of them exert a negative impact of external debt on growth. On the contrary, Saifuddin (2016) found an indirect positive effect on growth analyzing public debt, which is combined with external and domestic debt. So, the debate on the effect of external debt on economic growth, however, remains unresolved because of discrepancies in the results of extant studies.

3. Overview of an external debt scenario of Bangladesh

The inception of the debt demand is the inability to meet up the deficit financing of the budget. There is a clear indication in the "Public Money and Budget Management Act 2009" to keep the budget deficit to a sustainable level. Therefore, the Bangladesh government is continuously trying to keep the fiscal deficit within 5% of GDP over the years. The Government borrows both from domestic and external sources to meet the budget deficit caused by the social welfare expenditure, unexpected expenditure in emergencies, development planning expenditure and increased investment. The budget of recent years shows a trend of the steady decline of dependence on external assistance. However, the principal and interest repayment for received loans by Bangladesh are gradually increasing (Finance Division, M. of F, 2017) (Figure 2).

The sound management of public debt can be judged by looking at debt to GDP ratio and the per capita debt liability. Then the next criterion is the status of servicing of the debt and the history of debt servicing. Bangladesh experiences success in the debt management policy. According to debt sustainability analysis of The International Monetary Fund (IMF), Bangladesh's risks of external debt distress and overall debt distress continue to be assessed as low. Until now Bangladesh never defaulted to service the debt nor ask for a rescheduling of debt. The debt-GDP ratio is the lowest in the South-Asian region, which is below 30% from 2004 like our neighboring countries India and Pakistan, whereas the external debt-GDP ratio of Sri Lanka is around 55%.

Also, Table 2 provides the detail of the external debt composition of Bangladesh. As of end-FY16, total outstanding external debt is estimated to be US\$26.306bn (11.88% of GDP). External debt consists of medium to long term loans from multilateral and bilateral creditors, short term debt and borrowings of the state-owned enterprises. Multilateral creditors account for a large share of the external debt, with the World Bank and the Asian Development Bank being the largest creditors while The Organization for Economic Cooperation and Development (OECD) countries are the largest bilateral creditors.

Bangladesh government is truly aware of institutional strengthening and capacity building to deal with this external debt issue. So, historically the fiscal policy should set in a way that it can keep the budget deficit low or below 5% of GDP.

4. Model specification and data

To evaluate the impact of external debt on economic growth, our targeted main variables are GDP and external debt to GDP ratio (EDG). However, few more variables are included as well in the model, namely, budget deficit to GDP ratio (BDG), inflation, secondary enrollment ratio and trade openness along with the above mentioned two variables. The population is taken as a control variable to avoid the variable specification bias.

Here are the justifications for using the above-discussed variables in the growth equation. Firstly, the fiscal management of government is a key determinant of growth. Studies of Fischer (1993) and Easterly and Rebelo (1993) examined the role of fiscal policy in

Authors	Countries	Study period	Methodology	Main finding
Kharusi and Ada	Oman	1990–2015	ARDL approach	Negative and significant influence of external debt on economic
(2015) Korkmaz (2015)	Turkey	2003:01–2014:03 VAR	VAR	stown a storm debt was found unidirectional causality from economic growth
Ramzan and Ahmad (2014)	Pakistan	1970–2009	ARDL approach	strown External debt has a negative impact on growth and considering the external debt composition, it is the bilateral part of the total external debt that retards growth
Ali and Mustafa (2012)	Pakistan	1970–2010	Vector error correction modelling	External debt exerts a negative impact on economic growth; clearly indicate that higher external debt discourages economic growth
Atique and Malik (2012)	Pakistan	1980 – 2010	Ordinary least squares (OLS)	External debt amount slows down economic growth more as compared to domestic debt amount and mentioned debt servicing of external debt as the reason behind
Choong et al. (2010)	Malaysia	1970–2006	Cointegration test and Granger causality test	External debt has a negative effect on Malaysia long-run economic growth. Furthermore, the Granger causality test also reveals the existence of short-run causality linkages between external debt and economic growth
Sen et al. (2007)	Asian and the Latin American	1982–2002	GMM method	Debt overhang impeded growth in Latin American economies severely and the impact was moderately negative in the Asian region
Boopen <i>et al.</i> (2007)	Mauritius	1960–2004	VECM approach	External debt and economic performance of Mauritius are negatively associated in short run, as well as in the long run
Mohamed (2005) Wijeweera <i>et al.</i> (2005)	Sudan Sri Lanka	1978–2001 1950–2002	OLS Error correction formulation	External debt deters economic growth The study investigates whether Sri Lanka faces a debt overhang problem or not and the study result found it wrong in this case
Nguyen <i>et al.</i> (2003)	Low Income countries	1970–1999	Fixed effect and GMM method	External debt also has indirect and adverse effects on growth through its effects on public investment
Easterly (2002)	Highly indebted poor countries (HIPCs)	1980–1997	Regression analysis	Macroeconomic policies of the HIPCs are the main causes of their high indebtedness
Were (2001)	Kenya	1970–1995	Error correction formulation	External debt accumulation has a negative impact on economic growth and private investment. This confirms the existence of a debt overhang problem

(continued)

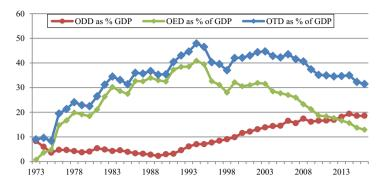
Table 1.Summary of selected empirical studies on external debt

Authors	Countries	Study period	Methodology	Main finding
Chowdhury (2001)	Developing countries 1982–1999	1982–1999	Extreme bounds analysis	Extreme bounds analysis shows that the relationship between a debt measure and economic growth is robust to changes in the conditioning set of information. The mixed, fixed and random coefficient approach shows a statistically significant negative causal impact running from debt measures to conomic growth.
Fosu (1999)	Sub-Saharan Africa (SSA)	1980–1990	OLS	Negative impact of external debt on economic growth and asserted that this negative impact may be due to poor performance of the debt-receiving countries.
Empirical studies on E	Sangladesh			
Saifuddin (2016) Banglad	Bangladesh	1974–2014	Two stage least squares	Public debt has an indirect positive effect on growth through its positive influence on investment
Yeasmin et al. (2015)		1972–2012	ARDL approach	Significant adverse effect of debt on growth in Bangladesh
Farhana and Chowdhury (2014)	Bangladesh	1972–2010	ARDL approach	External debt stock adversely affects the GDP growth
Shah and Pervin (2012)	Bangladesh	1974–2010	Error correction formulation	Long run significant negative effect of external public debt service and positive effect of external public debt stock on GDP growth
Rahman et al. (2012)	Bangladesh	1972–2010	STO	Significant positive correlation exists between external debt and GDP
Source: Own elaboration	ıtion			

JEFAS 25,50

190

Figure 2. Debt as percentage of GDP



Source: Bangladesh Bank (2017)

end-FY16	US\$ billion	Percentage of external debt
Total outstanding external debt	26.306	100.0
Multilateral debt		
World Bank (IDA)	12.11	46.03
Asian Development Bank	7.82	29.73
Others	0.984	3.74
Bilateral debt		
OECD countries	3.44	13.08
OPEC countries	0.21	0.80
Other DPs	1.07	4.07
Suppliers Credit	0.67	2.55

Table 2. External debt composition of Bangladesh (end-FY16)

determining the growth of output. They found that large and consistent budget deficits are negatively correlated with growth. Thus, a relatively low BDG should have a positive effect on reflecting macroeconomic stability.

Prices play a vital role in an economy to allocate resources efficiently, but high and rapidly increasing prices can distort economic stability. Thus, a high level of inflation may be inimical to growth by adversely affecting the decision-making effort of agents [Barro (1996) and Khan and Ssnhadji (2001) for details]. So, we expect inflation (INF) to adversely affect growth.

In the present growth theory, human capital is another core variable in explaining growth. Our growth model has taken the secondary school enrollment ratio (SER) as a proxy of human capital. The positive impact of human capital on growth is expected because educated and skilled people tend to be more productive.

Trade openness (TO), measured by total trade as a ratio to GDP reflects what extent an economy is linked to the rest of the world. An economy with a more open trade can quickly adopt newly developed ideas and equipment and is particularly important for developing countries. Gallup *et al.* (1998) showed that open economies are generally in a better position to import new technologies and new ideas from the rest of the world as compared to closed economies. Therefore, and following Barro (1996), Easterly and Levine (1997) and Collier and Gunning (1999), thus we expect to have a positive effect of TO on growth.

External debt and growth

The functional form of the model to satisfy the prime objective of the study is as follows:

$$GDP_t = f(EDG_t, BDG_t, INF_t, TO_t, SER_t, P_t)$$
 (1)

The endeavor of our study is to spot the external debt and growth association in Bangladesh within a broader macroeconomic set-up. According to Fischer (1993), economic growth positively responds to the influence of sound MEP and causation runs from good MEP towards economic growth. He argues that growth is negatively associated with high inflation, large budget deficits and distorted foreign exchange market [1]. Thus, following the above direction, we construct an MEP index incorporating the monetary, fiscal and trade variables to study the impact of this new MEP variable on growth and external debt. The above equation can be modified as follows:

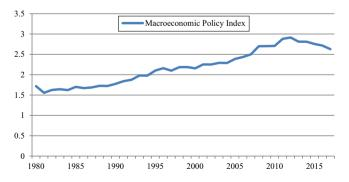
$$GDP_t = f(EDG_t, MEP_t, MD_t, SER_t, P_t)$$
 (2)

where all the variables are discussed above, except MEP_t and MD_t , where the first one is the newly formed MEP index and the second one is the multilateral debt to total debt ratio [2]. Following Burnside and Dollar (1997, 2000, 2004), the MEP is constructed as a weighted average of three macroeconomic policies i.e. monetary policy, fiscal policy and trade policy. The three policies are captured by the inflation rate [3], budget deficit and TO. For the obvious reasons, these variables are not included separately in the modified growth equation since they are already embedded in the MEP variable (Figure 3).

Annual data on studied variables are covering the time period of 1980–2017 and collected from the economic relations division of Bangladesh, IMF world economic outlook and World development indicators of World Bank. All data are in real and in natural logarithm form. The historical data of GDP and EDG ratio for Bangladesh are depicted below (Figure 4).

Table 3 provides the data definition and descriptive statistics of the studied variables.

Various methodologies are available to construct the indices, such as the subjective method (weighted average), least-square regression model, and finally, the principal component method. The principal component analysis (PCA) method is adopted in this study. The ordinary least squares (OLS) method was deliberately ignored because the determined weights of the policy index along with other variables will be somewhat redundant, as well as weights may be unstable due to multicollinearities.



Source: Own computations

Time path of MEP

Figure 3.

index

191

JEFAS 25,50

PCA is a method that allows reducing of a system of highly correlated variables into a smaller number of dimensions; whose correlation is minimized. It is probably the most widely used and well-known of the standard multivariate methods. The main objective of a PCA is to reduce the number of dimensions in the data without losing too much information. Thus, the policy index is based on the formula:

192

Policy Index = α_1 inflation rate + α_2 budget deficit + α_3 trade openness

where α_1 , α_2 , α_3 represents the normalized weights of the first principle component. Table 4 shows the estimated normalized weights that are used in constructing a policy variable.

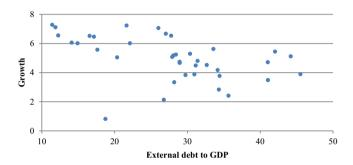


Figure 4. Relationship between EDG ratio and growth in Bangladesh

Source: World Bank (2018)

Variable	Definition	Mean	Standard deviation	Minimum	Maximum
LGDP LEDG LBDG LINF LTO LSER LP LMD	Gross domestic product External debt to GDP ratio Budget deficit to GDP ratio Inflation rate Trade openness Secondary enrollment ratio Population, total Multilateral debt to total debt ratio	24.90648 3.256078 1.340610 4.254761 3.317340 3.576560 18.61908 4.038220	0.543711 0.373994 0.378156 0.737010 0.339146 0.451682 0.224202 0.246742	24.07761 2.437032 0.438974 2.807171 2.814678 2.796932 18.21576 3.493907	25.91618 3.818250 1.892538 5.459590 3.873509 4.261364 18.90896 4.329751
Observations	38				

Table 3. Descriptive statistics of studied variables

Source: Own calculations

	Variable	Normalized weights
Table 4. Weights of each	LINF LBDG LTO	$0.40049 \\ -0.32341 \\ 0.40034$
variable	Source: Own calculations.	

External debt

5. Econometric methodology

Autoregressive distributed lag (ARDL) "bound test" approach introduced by Pesaran *et al.* (2001) is used to analyze the long-run relationship between the external debt and growth in a multivariate framework[4]. Appropriate modification of the orders of ARDL model is enough to simultaneously correct for residual serial correlation and problem of endogenous variables Pesaran and Shin (1999). The econometric form of the first model relating to external debt and GDP, once stationarity or cointegration are verified:

$$LGDP_{t} = \alpha + \beta_{1}LEDG_{t} + \beta_{2}LBDG_{t} + \beta_{3}LINF_{t} + \beta_{4}LTO_{t} + \beta_{5}LSER_{t} + \beta_{6}LP_{t} + \varepsilon_{t}$$
(3)

where all the variables are discussed above, α is the intercept, $\beta_1 - \beta_6$ are the coefficients of explanatory variables and ε is the error term. Expected signs of the equation variables are: $\beta_1 < 0, \ \beta_2 < 0, \ \beta_3 < 0, \ \beta_4 \lessgtr 0, \ \beta_5 > 0, \ and \ \beta_6 > 0.$

Although unit root pre-testing is not necessary to proceed with the ARDL bounds testing approach. Just to avoid the risk of invalid estimation[5], it is, therefore, essential to test the stationarity properties of each variable before proceeding to the econometric analyses. Augmented Dickey-Fuller (ADF) and Phillips-Perron (PP) tests are used for testing unit root properties of the variables under study.

In the ARDL cointegration technique, the existence of cointegration or possession of long-run relationship among the variables is primarily determined. Then the short and long-run parameters extraction is done in the second step. The bound test approach is mainly based on an estimate of the unrestricted error-correction model (UECM) by using OLS estimation procedure. The bound testing approach to cointegration involves investigating the presence of a long-run equilibrium relationship using the error-correction model (UECM) frameworks:

For equation (1),

$$\Delta LGDP_{t} = \alpha_{1} + \sum_{i=1}^{k} \alpha_{1i} \Delta LGDP_{t-i} + \sum_{i=0}^{l} \alpha_{2i} \Delta LEDG_{t-i} + \sum_{i=0}^{m} \alpha_{3i} \Delta LBDG_{t-i}$$

$$+ \sum_{i=0}^{n} \alpha_{4i} \Delta LP_{t-i} + \sum_{i=0}^{o} \alpha_{5i} \Delta LINF_{t-i} + \sum_{i=0}^{p} \alpha_{6i} \Delta LSER_{t-i} + \sum_{i=0}^{q} \alpha_{7i} \Delta LTO_{t-i}$$

$$+ \alpha_{8} LGDP_{t-1} + \alpha_{9} LEDG_{t-1} + \alpha_{10} LBDG_{t-1} + \alpha_{11} LP_{t-1} + \alpha_{12} LINF_{t-1}$$

$$+ \alpha_{15} LSER_{t-1} + \alpha_{16} LTO_{t-1} + \varepsilon_{1t}$$
(4)

For equation (2),

$$\Delta LGDP_{t} = \alpha_{1} + \sum_{i=1}^{k} \alpha_{1i} \Delta LGDP_{t-i} + \sum_{i=0}^{l} \alpha_{2i} \Delta LEDG_{t-i} + \sum_{i=0}^{m} \alpha_{3i} \Delta MEP_{t-i}$$

$$+ \sum_{i=0}^{q} \alpha_{4i} \Delta LMD_{t-i} + \sum_{i=0}^{n} \alpha_{5i} \Delta LSER_{t-i} + \sum_{i=0}^{o} \alpha_{6i} \Delta LP_{t-i} + \alpha_{7} LGDP_{t-1}$$

$$+ \alpha_{8} LEDG_{t-1} + \alpha_{9} MEP_{t-1} + \alpha_{10} LMD_{t-1} + \alpha_{11} LSER_{t-1} + \alpha_{12} LP_{t-1} + \varepsilon_{2t}$$
(5)

where Δ is the difference operator, the existence of a long-run equilibrium relationship is tested by restricting the lagged level variables. Decisions of the bound test are made based on the F-statistic value that helps to draw conclusions[6] about the long-run relationship of the variables.

In this study, the identification of the structural shocks of external debt and GDP is based on the identification scheme suggested by Blanchard and Perotti (2002). In this regard, the appropriate order of the variables to meet the assumption of the lack of a contemporaneous relationship is embedded in the estimated model. The targeted variables of our model were entered into the VAR model as follows: log of GDP (LGDP), MEP, log of external debt to GDP ratio (LEDG) and log of secondary enrollment ratio (LSER).

This ordering implies that GDP growth, MEP and secondary enrollment ratio, respond contemporaneously to changes in external debt but debt responds to changes in these endogenous variables only with a lag. Similarly, output growth is assumed to be contemporaneously influenced by changes in external debt, MEP, and secondary enrollment ratio, but these variables respond to shocks to output growth only with a lag. Then, we compute the IRF that are used to assess and trace out the time path of the effect of structural shocks on the variables under investigation.

6. Empirical results

In this section, we present the empirical results from different methodologies. Table 5 shows that all the variables are non-stationary at levels but become stationary after first differencing and the results are summarized below.

It can be inferred that both ADF and PP (Table 5) test results reveal that the variables are non-stationary at a level at a 5% level of significance, but they became stationary at first difference level. Thus, all the variables are integrated of order one i.e. I(1), respectively [7], where both possibilities with intercept, as well as with intercept and trend are considered.

	AL	OF test	PP	test	
Variables	Intercept	Intercept and trend	Intercept	Intercept and trend	Order of integration
LGDP	5.5975 (1.0000)	0.7332 (0.9995)	5.9729 (1.0000)	0.8598 (0.9997))
LEDG	0.3983 (0.9802)	-2.6185(0.2748)	-0.0821 (0.9441)	-2.6611 (0.2576))
LBDG	-1.6485(0.4484)	-2.6550 (0.2600)	-1.8415 (0.3553)	-2.9233(0.1672))
LINF	-3.1653 (0.0303)	-2.7032(0.2417)	-2.1531 (0.2262)	-3.1263 (0.1153))
LTO	-0.7803 (0.8130)	-2.8666 (0.1844)	-0.8086(0.8049)	-2.9518(0.1590))
LSER	-1.3411 (0.5997)	-2.9520 (0.1603)	-0.4213 (0.8950)	-1.6605(0.7485))
LP	-2.6873(0.0858)	0.0120 (0.9949)	-2.4779(0.1289)	0.0120 (0.9949))
LMD	-0.8327(0.7951)	4.4682 (1.0000)	-2.0624(0.2604)	6.5920 (1.0000))
$\Delta LGDP$	-1.6687 (0.4379)	-8.3127(0.0000)	-3.8421 (0.0058)	-10.649(0.0000)	I(1)
$\Delta LEDG$	-4.5975(0.0007)	-5.6783(0.0002)	-4.5328 (0.0009)	-5.6738 (0.0002)	I(1)
$\Delta LBDG$	-6.4244(0.0000)	-6.2661(0.0000)	-6.3784 (0.0000)	-6.2333(0.0000)	I(1)
$\Delta LINF$	-3.5461 (0.0122)	-3.5869(0.0452)	-3.5461 (0.0122)	-3.5987 (0.0441)	I(1)
ΔLTO	-6.4708 (0.0000)	-6.3344 (0.0000)	-6.4708 (0.0000)	-6.3344(0.0000)	I(1)
$\Delta LSER$	-4.9099 (0.0003)	-4.8618 (0.0020)	-4.9780 (0.0003)	-4.9282(0.0017)	I(1)
ΔLP	-3.9563(0.0043)	-4.7637(0.0026)	-3.9286 (0.0046)	-4.6571 (0.0034)	I(1)
ΛLMD	-2.6134(0.0996)	-4.9588(0.0016)	-2.4475(0.1365)	-4.9588(0.0016)) I(1)

Table 5. Unit root tests

External debt and growth

195

The cointegration test in Table 6 ensured the presence of a long-run relationship between the variables and the results are presented in Table 7. The computed F-statistic of the above two models' equations exceeded the upper bounds at a 1% level of significance. As per the rule, the higher F-statistic value supports the rejection of the null hypothesis that confirms the long-run relationship between the variables which implies that the variables will move together. Then the cointegration results lead us to argue that external debt and GDP have a long-run association.

The Akaike information criterion (AIC) lag length criterion statistic indicates that ARDL (1, 2, 0, 0, 2, 1, 2) model and ARDL (2, 0, 1, 1, 0, 0) model are the best two lag orders combination and the estimation results are reported in Table 7. From the left panel of Table 7, it can be written that the coefficient of external debt is statistically significant and negative in the long run. A similar finding is also obtained from studies by Borensztein (1990a, 1990b), Yeasmin *et al.* (2015), Farhana and Chowdhury (2014) and Onafowora and Owoye (2017), where they found that external debt shocks have a negative impact on output growth. The negative relationship between external debt and growth is also consistent with the findings of Iqbal and Zahid (1998) and Ramzan and Ahmad (2014) for Pakistan.

		Critical F-st	atistic value	e
Dependent variable	F- statistic	Lower bound	Upper bound	Decision
$F_{LGDP}(LGDP \setminus LEDG, LBDG, LINF, LTO, LSER, LP)$ $F_{LGDP}(LGDP \setminus LEDG, MEP, LSER, LP, LMD)$	23.657 10.843	2.88 3.06	3.99 4.15	Cointegration Cointegration

Table 6.
Source: Own calculations

Bound test results

		Dependent vari	iable: D(GDP)			
	Model 1			Model 2		
ARDL (1, 2, 0, 0	0, 2, 1, 2) selected base	ed on AIC	ARDL (2, 0, 1, 1	, 0, 0) selected base	d on AIC	
Variable	Coefficient	Prob.*	Variable	Coefficient	Prob.*	
LEDG	-0.260025	0.0279	LEDG	-0.048165	0.5312	
LBDG	0.166735	0.1389	MEP	0.270376	0.0037	
LINF	0.555470	0.0154	LSER	-0.006611	0.9210	
LTO	-0.291777	0.2836	LMD	-0.476015	0.0001	
LSER	0.287594	0.1000	LP	1.811941	0.0000	Table 7.
LP	-0.994319	0.3456	С	-7.818245	0.1065	Estimated long-run
C	43.24866	0.0285				O
CointEq(-1)*	-0.122943	0.0000	CointEq(-1)*	0.188660	0.0000	coefficients and adjustment
Source: Own calc	rulations					coefficients

Though inflation could have a negative impact in the short run, it may have a positive impact in the long run. It makes sense in the case of Bangladesh's economy; because inflation harms growth by money devaluation, discouraging investment, savings and efficiency of productive factors but this tolerable level of inflation also contributes to creating employment opportunities in the long run. The TO has negative and budget deficit has a positive insignificant effect on economic growth in the long run. The secondary SER is revealing a positive significant effect on real GDP in the long run.

While from the right panel of Table 7, it is evident that the negative impact of the long-run coefficient of external debt becomes insignificant in the presence of MEP. The MEP variable has a positive sign and greater impact in terms of coefficient than external debt. The ratio of the multilateral debt to total external debt is significantly negative in the long run for the Bangladesh's economy. Because the bilateral partners of Bangladesh sometimes exempt the debt amount of long-term debt.

The values of CointEq (-1)* coefficients (also known as error correction term [ECT]) in two model equations are -0.12 and 0.18 (negative and significant as expected in the case of the first model). This finding implies that the GDP growth adjusts toward its long-run about 12% and 18% of this adjustment taking place within around 9th year. It also can be said that holding other factors constant, the estimated ECT indicates that if the GDP of Bangladesh is exposed to a shock, it will converge/diverge to the long-run equilibrium at a tolerable pace (e.g. approximately around 9th and 6th years, respectively).

The possible justification for the neutralized effect of external debt on growth in the presence of good MEP is that countries with stable macroeconomic policies are more attractive for investment in physical and human capital. High inflation, high budget deficit and restricted trade may cause macroeconomic instability, which discourages investment. In case of a high budget deficit, external debt may be used to increase government consumption instead of increasing investment. This finding is in line with The World Bank (1990) [8] and Burnside and Dollar (2004) [9].

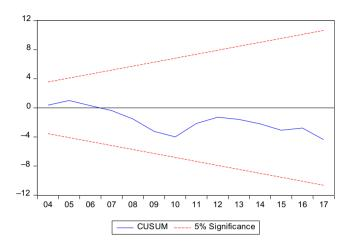
A series of diagnostic tests were conducted on the ARDL models (Table 8) and the models are found to be robust against residual correlation and the autoregressive conditional heteroscedasticity (ARCH) test confirms the homoskedasticity of the residuals. At the same time, the Jarque–Bera normality test ensured that estimated residuals are normal and the CUSUM and CUSUM of sq. tests of both models also confirmed the correct functional form of the models (Figures 5 to 8).

1	Dependent varia	ble: D(GDP)	
Model 1		Model 2	
Breusch–Godfrey serial correlation LM test Heteroskedasticity test: ARCH	0.020354 (0.8483) 1.559598 (0.2088)	Breusch–Godfrey serial correlation LM test Heteroskedasticity test: ARCH	0.790670 (0.2935) 2.584834 (0.1108)
Jarque-Bera normality test	0.289212 (0.8653)	Jarque-Bera normality test	1.445343 (0.4854)

Table 8. Diagnostic tests

Notes: Diagnostic tests results are based on F-statistic, and figures in () represents probability-values, respectively

Source: Own calculations



External debt and growth

197

Figure 5. Plot of CUSUM test

(Model 1)

Source: Own calculations

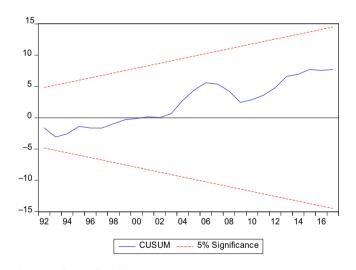


Figure 6. Plot of CUSUM test (Model 2)

Source: Own calculations

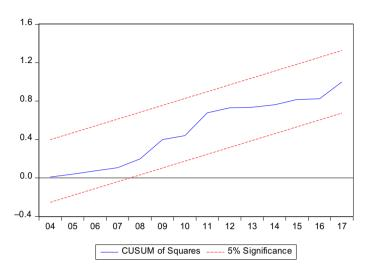
7. Impulse response functions

The IRF help us to know how a variable responds to a shock in the other variable initially and whether the effect of the shocks persists or dies out rapidly. Our IRF of the four endogenous variables to their own-shock and to the other variables' shock is depicted in Figures 9–12. In the graphs, the solid lines represent the function, while the dashed lines represent the confidence bands. They are two standard errors wide, in other words, they are approximately 95% confidence bands.

JEFAS 25,50

198

Figure 7.
Plot of CUSUM of sq. test (Model 1)



Source: Own calculations

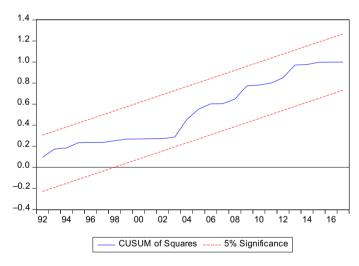
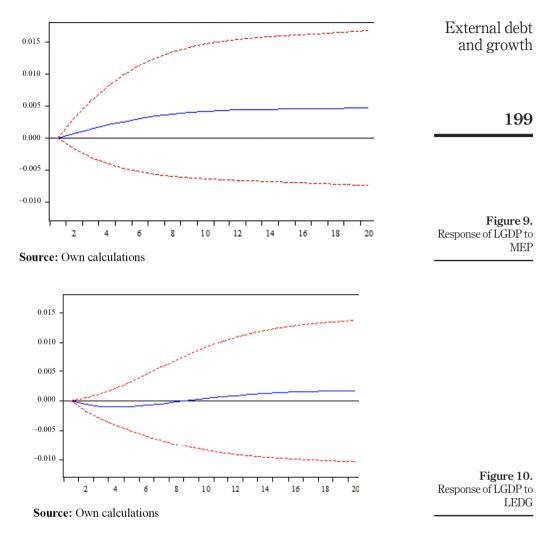


Figure 8. Plot of CUSUM of sq. test (Model 2)

Source: Own calculations

The IRF of LGDP following a positive shock to MEP increases after the impact and rises continuously upward. While a positive shock to MEP has a lasting and negative impact on external debt over the forecast horizon. Similarly, LGDP in response to secondary SER shocks increase onwards in a consistent manner. On the other hand, the IRF of LGDP following a positive shock of LEDG falls to zero after the first six periods, it then rises upward.

So, it appears that external debt has unfavorable consequences on economic growth as a large share of a country's revenue is used to repay foreign loans. Though the methodologies



are different, our study result also is consistent with studies as Ajayi and Oke (2012) for Nigeria, Were (2001) for Kenya, Hameed *et al.* (2008) for Pakistan, who find that an increase in external debt stocks has a negative effect on output growth. Finally, due to the positive shock of MEP on external debt, the external debt decreases after the impact and then falling constantly downward.

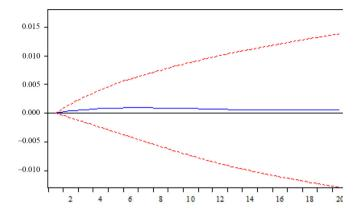
8. Conclusions

The foremost focus of this study is to analyze the impact of external debt on the economic growth of Bangladesh, within the purview of MEP. Earlier different studies have explored the impact of external debt on growth in Bangladesh in different directions. However, there is barely any study that concentrates on the role of MEP in the context of debt-growth relationships. The ARDL approach to cointegration is used for the empirical estimation of



200

Figure 11. Response of LGDP to LSER



Source: Own calculations

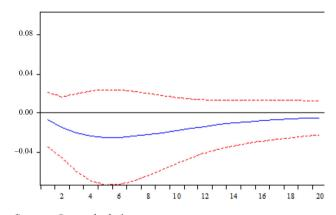


Figure 12.Response of LEDG to MEP

Source: Own calculations

external debt growth for Bangladesh over the period of 1980-2017. The composition of external debt is taken into account to investigate the debt growth nexus as well.

Like some other studies on a similar issue including Bangladesh's perspective, we find a negative relationship between external debt and economic growth when only external debt is concentrated in the model.

The key aspect of the study is that it permits us to see the impact of external debt on growth considering the economic policy, which is approximated by an MEP. This MEP is comprised of monetary policy, fiscal policy and trade policy. Our constructed MEP using principal component analysis helps us to analyze the effectiveness of economic policies in using external debts. Therefore, external debt exhibits a negative but insignificant relationship with growth in the long run when this policy index is incorporated in the growth equation.

However, the estimated MEP variable has a positive and significant effect on economic growth, which indicates that stable MEP leads to higher economic growth. The IRF under the VAR framework is also consistent with our findings from the estimated ARDL

equations. This finding specifies that there is no alternative of sound MEP for neutralizing the retarded influence of external debt on economic growth.

In the context of Bangladesh, the overall good MEP (with the aberration for two or three years) over the study period has softened and to some extent might have nullified the negative impact of debt and created a positive impact on growth. So, sound MEP and right human resource policy is the key to offset the adverse impact of debt and to propel the growth dynamics of Bangladesh on a higher trajectory of growth plane.

Notes

- 1. High inflation creates uncertainty which reduces incentives for investment and thus growth. Budget deficit also reduces both capital accumulation and productivity growth.
- According to Workie Tiruneh (2004), the total external debt should be decomposed into bilateral and multilateral components for capturing their separate impact because the nature of their (bilateral and multilateral external debt) behavior is quite different in promoting economic growth.
- 3. Inflation might be caused by a host of different variable and policy factors but no doubt, it is largely an outcome of monetary phenomena and best represented by the monetary policy.
- 4. The ARDL approach has several advantages over other previous and traditional methods. The first is that it is flexible as it allows the analysis with I(0), I(1) or a combination of both data. The second is that the ARDL test is relatively more proficient in the case of small and finite sample data. Additionally, issues of serial correlation and endogeneity are taken care of during the ARDL estimation.
- 5. Suppose, if any variable comes out as integrated of order two or I(2).
- 6. If the *F*-statistic value is greater than the upper critical value bounds, then the variables are cointegrated, and if the *F*-statistic value is lower than the lower critical value bounds, then the variables are not cointegrated. Finally, if the *F*-statistic value is between the upper critical value bounds and lower critical value bounds, then the decision is inconclusive.
- 7. A variable Y is said to be integrated of order d, [I(d)] if it attains stationarity after differencing d times (Engle and Granger, 1987).
- 8. They conclude that capital inflows will be more effective in the countries that have stable macroeconomic policies and few distortions.
- 9. He found that capital inflows are ineffective if sound macroeconomic policies are absent in the aid-recipient countries. There is also a possibility that external debt has a detrimental effect due to the absence of sound macroeconomic policies.

References

- Ajayi, L.B. and Oke, M.O. (2012), "Effect of external debt on economic growth and development of Nigeria", *International Journal of Business and Social Science*, Vol. 3 No. 12, pp. 297-304.
- Ali, R. and Mustafa, U. (2012), "External debt accumulation and its impact on economic growth in Pakistan", The Pakistan Development Review, Vol. 51 No. 4II, pp. 79-96, available at: https://doi. org/10.30541/v51i4IIpp.79-96
- Atique, R. and Malik, K. (2012), "Impact of domestic and external debt on the economic growth of Pakistan", World Applied Sciences Journal, Vol. 20 No. 1, pp. 120-129.
- Bank, B. (2017), "Bangladesh bank", available at: www.bb.org.bd/econdata/index.php.
- Barro, R. (1996), "Determinants of economic growth: a cross-country empirical study", https://doi.org/ 10.3386/w5698.

- Beetsma, R.M.W. and Bovenberg, A.L. (2003), "Strategic debt accumulation in a heterogeneous monetary union", *European Journal of Political Economy*, Vol. 19 No. 1, pp. 1-15. available at: https://doi.org/10.1016/S0176-2680(02)00126-X
- Blanchard, O. and Perotti, R. (2002), "An empirical characterization of the dynamic effects of changes in government spending and taxes on output", *The Quarterly Journal of Economics*, Vol. 117 No. 4, pp. 1329-1368, available at: https://doi.org/10.1162/003355302320935043
- Boopen, S., Kesseven, P. and Ramesh, D. (2007), "External debt and economic growth: a vector error correction approach", *International Journal of Business Research*, Vol. 51 No. 4, pp. 211-233.
- Borensztein, E. (1990a), "Debt overhang, credit rationing and investment", *Journal of Development Economics*, Vol. 32 No. 2, pp. 315-335, https://doi.org/10.1016/0304-3878(90)90041-9.
- Borensztein, E. (1990b), "Debt overhang, debt reduction and investment: the case of Philippine", IMF Working Paper No. 90/77.
- Burnside, C. and Dollar, D. (1997), "Aid, policies and growth. The world bank, policy research department", working paper No. 569252.
- Burnside, C. and Dollar, D. (2000), "Aid, policies, and growth", *American Economic Review*, Vol. 90 No. 4, pp. 847-868, available at: https://doi.org/10.1257/aer.90.4.847.
- Burnside, C. and Dollar, D. (2004), Aid, Policies, and Growth: Revisiting the Evidence, The World Bank.
- Choong, C.-K., Lau, E., Liew, V.K.-S. and Puah, C.-H. (2010), "Does debts foster economic growth? The experience of Malaysia", *African Journal of Business Management*, Vol. 4 No. 8, pp. 1564.
- Chowdhury, A. (2001), "External debt and growth in developing countries: a sensitivity and causal analysis", WIDER-Discussion Papers.
- Collier, P. and Gunning, J.W. (1999), "Explaining African economic performance", *Journal of Economic Literature*, Vol. 37 No. 1, pp. 64-111.
- Easterly, W. (2002), "How did heavily indebted poor countries become heavily indebted? Reviewing two decades of debt relief", *World Development*, Vol. 30 No. 10, pp. 1677-1696, available at: https://doi.org/10.1016/S0305-750X(02)00073-6.
- Easterly, W. and Levine, R. (1997), "Africa's growth tragedy: policies and ethnic divisions", *The Quarterly Journal of Economics*, Vol. 112 No. 4, pp. 1203-1250.
- Easterly, W. and Rebelo, S. (1993), "Fiscal policy and economic growth", *Journal of Monetary Economics*, Vol. 32 No. 3, pp. 417-458, available at: https://doi.org/10.1016/0304-3932(93)90025-B.
- Engle, R.F. and Granger, C.W.J. (1987), "Co-Integration and error correction: representation, estimation, and testing", *Econometrica*, Vol. 55 No. 2, pp. 251-276. https://doi.org/10.2307/1913236.
- Farhana, P. and Chowdhury, M.N.M. (2014), "Impact of foreign debt on growth in Bangladesh: an econometrics analysis", *International Journal of Developing and Emerging Economics*, Vol. 2 No. 4, pp. 1-24.
- Finance Division, M. of F (2017), "Bangladesh economic review, 2017".
- Fischer, S. (1993), "The role of macroeconomic factors in growth", *Journal of Monetary Economics*, Vol. 32 No. 3, pp. 485-512, available at: https://doi.org/10.1016/0304-3932(93)90027-D.
- Fosu, A.K. (1999), "The external debt burden and economic growth in the 1980s: evidence from Sub-Saharan Africa", *Canadian Journal of Development Studies/Revue Canadienne D'études du Développement*, Vol. 20 No. 2, pp. 307-318, available at: https://doi.org/10.1080/02255189.1999.9669833.
- Gallup, J.L., Radelet, S. and Warner, A. (1998), *Economic Growth and the Income of the Poor*, Manuscript, Harvard Institute for International Development.
- Hameed, A., Ashraf, H. and Chaudhary, M.A. (2008), "External debt and its impact on economic and business growth in Pakistan", *International Research Journal of Finance and Economics*, Vol. 20 No. 1, pp. 132-140.
- Iqbal, Z. and Zahid, G.M. (1998), "Macroeconomic determinants of economic growth in Pakistan", The Pakistan Development Review, Vol. 37 No. 2, pp. 125-148.

- Khan, M.S. and Ssnhadji, A.S. (2001), "Threshold effects in the relationship between inflation and growth", IMF Working Papers, Vol. 00 No. 110, pp. 1-21.
- Kharusi, S.A. and Ada, M.S. (2018), "External debt and economic growth: the case of emerging economy", *Journal of Economic Integration*, Vol. 33 No. 1, pp. 1141-1157, available at: https://doi. org/10.11130/jei.2018.33.1.1141
- Korkmaz, S. (2015), "The relationship between external debt and economic growth in Turkey", Proceedings of the Second European Academic Research Conference on Global Business, Economics, Finance and Banking (EAR15Swiss Conference) ISBN, pp. 971-978.
- Mohamed, M.A.A. (2005), "The impact of external debts on economic growth: an empirical assessment of the Sudan: 1978-2001", Eastern Africa Social Science Research Review, Vol. 21 No. 2, pp. 53-66, available at: https://doi.org/10.1353/eas.2005.0008
- Nguyen, T.Q., Clements, M.B.J. and Bhattacharya, M.R. (2003), External Debt, Public Investment, and Growth in Low-Income Countries (Issues 3-249), International Monetary Fund.
- Onafowora, O. and Owoye, O. (2017), "Impact of external debt shocks on economic growth in Nigeria: a SVAR analysis", *Economic Change and Restructuring*, Vol. 52 No. 2, pp. 157-179, available at: https://doi.org/10.1007/s10644-017-9222-5
- Pattillo, M.C.A., Poirson, M.H. and Ricci, M.L.A. (2004), What Are the Channels through Which External Debt Affects Growth? (Issues 4-15), International Monetary Fund.
- Pesaran, M.H. and Shin, Y. (1999), "An autoregressive distributed lag modeling approach to cointegration analysis", In: Strom, S. (Ed.), *Econometrics and Economic Theory in the 20th Century: The Ragnar Frisch Centennial Symposium*, Cambridge University Press, Cambridge.
- Pesaran, M.H., Shin, Y. and Smith, R.J. (2001), "Bounds testing approaches to the analysis of level relationships", *Journal of Applied Econometrics*, Vol. 16 No. 3, pp. 289-326, available at: https://doi.org/10.1002/jae.616
- Poirson, M.H., Ricci, M.L.A. and Pattillo, M.C.A. (2002), External Debt and Growth (Issues 2-69), International Monetary Fund.
- Rahman, M.M., Bashar, M.A. and Dey, S. (2012), "External debt and gross domestic product in Bangladesh: a co-integration analysis", *Management Research and Practice*, Vol. 4 No. 4.
- Ramzan, M. and Ahmad, E. (2014), "External debt growth nexus: role of macroeconomic policies", *Economic Modelling*, Vol. 38, pp. 204-210, available at: https://doi.org/10.1016/j.econmod. 2013.12.014
- Saifuddin, M.D. (2016), "Public debt and economic growth: evidence from Bangladesh", *Global Journal of Management and Business Research*,
- Sen, S., Kasibhatla, K.M. and Stewart, D.B. (2007), "Debt overhang and economic growth—the Asian and the Latin American experiences", *Economic Systems*, Vol. 31 No. 1, pp. 3-11, available at: https://doi.org/10.1016/j.ecosys.2006.12.002
- Shah, M. and Pervin, S. (2012), "External public debt and economic growth: empirical evidence from Bangladesh, 1974 to 2010", *Academic Research International*, Vol. 3 No. 2.
- The World Bank. (1990), "Adjustment lending policies for sustainable growth", Policy and Research Series, No. 14, The World Bank, Washington, DC.
- Were, M. (2001), "The impact of external debt on economic growth in Kenya", UNU-WIDER Research Paper, DP, 116.
- Wijeweera, A., Dollery, B. and Pathberiya, P. (2005), "Economic growth and external debt servicing: a cointegration analysis of Sri Lanka, 1952 to 2002", University of New England Working Paper Series in Economics, Vol. 8.
- Workie Tiruneh, M. (2004), External Imbalances as an Explanation for Growth Rate Differences across Time and Space: An Econometric Exploration, LMU.

JEFAS 25,50

World Bank (2018), "World development indicators (WDI)", https://databank.worldbank.org/source/world-development-indicators#

Yeasmin, F., Chowdhury, M.N.M. and Hossain, M.A. (2015), "External public debt and economic growth in Bangladesh: a co-integration analysis", *Civilization*, Vol. 6 No. 23.

Further reading

Department, W. B. C. E. and Dept, D. C. E (1990), Adjustment Lending Policies for Sustainable Growth (Issue 14), World Bank.

Finance Division, M. of F (2017), "Bangladesh economic review, 2017".

About the authors

Sima Rani Dey is currently working as an Assistant Professor in Bangladesh Institute of Governance and Management (BIGM) located in Dhaka. She has completed her graduation and post-graduation in Statistics at Jahangirnagar University. Her area of research is mainly macroeconomic issues of Bangladesh. By this time, she has done a few research works on consumption expenditure, energy, external debt and financial development. Carbon emission, urbanization and external migrants are the recent contents of her research. She also has an interest to examine the impact of human capital and poverty on the economic growth of Bangladesh. Sima Rani Dey is the corresponding author and can be contacted at: simabd330@gmail.com

Mohammad Tareque is the Director of Bangladesh Institute of Governance and Management (BIGM) located in Dhaka, capital of Bangladesh. He is a Post-graduate of Economics and he has completed his PhD from Boston University. He has served the Government of Bangladesh as a Senior Secretary of Finance Division and possesses a vibrant career for his great contribution to Finance Ministry. His research interests are the macroeconomic issues of Bangladesh.

204